







of the Champions






#### Live Web:

www.wsk.it

motorsport.com

www.f4championship.com

C TATUUS









**KZ2-Race Director Events'Notes** 





#### FINAL CUP Rd1



Lenght m.1200 - Pole Position: Left



#### THE OFFICIALS DURING THE EVENT



Chairman of the Panel – Mr. Oronzo Di Bari

<u>Technical Delegate</u> – Mr. Giuseppe Nunziante Mr. Mario Pacella

Race Control - Mr. Marco Carlino Mr. Alessandro Ferrari





#### **KZ2 - Race Distance**

Heats 15 Laps

Prefinal 17 Laps

Final 21 Laps







## You must use <u>YOUR</u> Transponder during <u>each session!!</u>

(Practice, Warm up, Heats and Races)



#### **QUALIFYING PRACTICE SESSIONS**

In accordance to the timing,

1 Qualifying Practice session
is scheduled.

(06 MINUTES)

If a Driver stops in the Repairs Area or in the Servicing Park, it will be <u>final</u>. He/she shall not be allowed to start again.



White Line is the Limit for the start out of the pre-grid



•→ No stops

• > No practices for the start

• > No zigzag driving behavior for warm up of tyres





#### STARTING PROCEDURE

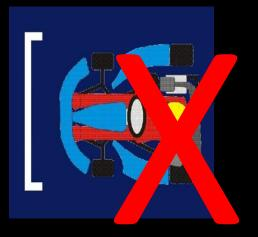


#### **CORRECT AND INCORRECT POSITIONS:**














## INFORMATION Sporting Regulation




 If a Driver is unable to start, he must remain in his kart and notify this situation by raising his arm. In this case an additional formation lap may be granted.

The driver will take the start from the back –last position











































**START** 






# JUMP START from 05 seconds added to the race time



# Additional Formation Lap











## REPAIR AREA OUT



Retake the track out the limit of the corner


## NEUTRALISATION

**DURING A HEAT / RACE** 



#### NEUTRALISATION DURING A HEAT / RACE





ONE SINGLE LINE BEHIND THE LEADER
SLOW SPEED
NO OVERTAKE






YELLOW FLAG IMMOBILE- NO OVERTAKE
1 LAP TO RESTART



**GREEN FLAG**OVERTAKE AFTER CROSS THE FINISH LINE

#### **RESTART**







h) Each lap completed during the neutralisation will be counted as a racing lap.

i) If the race finishes during the neutralisation, the karts will take the chequered flag as usual, without being allowed to overtake.



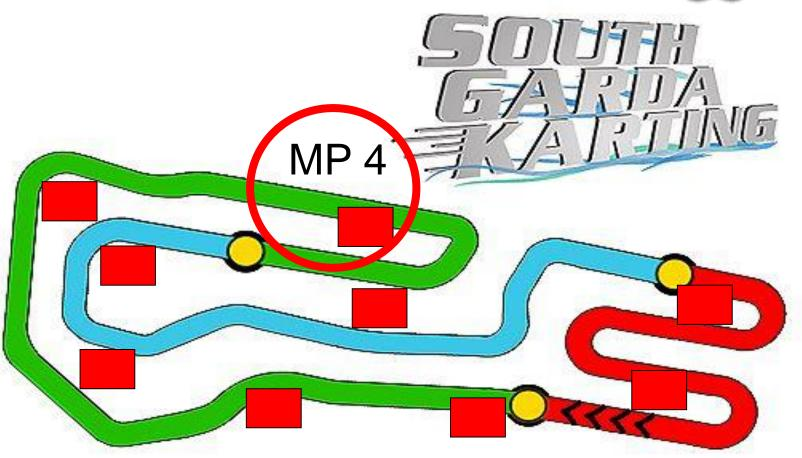


## RED FLAG



### RED FLAG



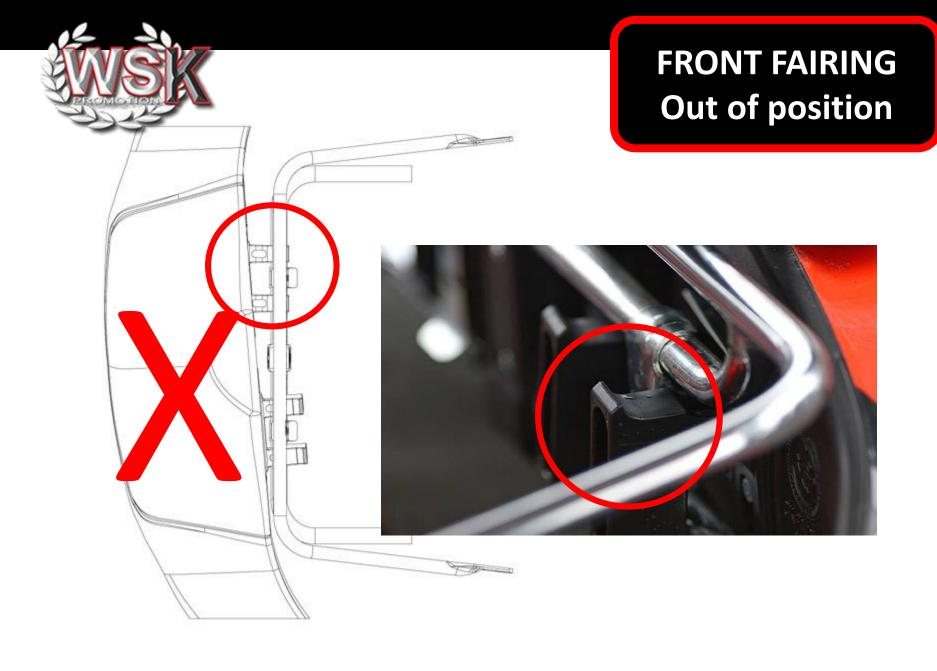


With slow speed back to the Servicing Parc or near MP n. 4 and STOP

## FLAGS & INFORMATION







#### **FRONT FAIRING**


The black flag with an orange disc will not be shown to a driver if his front fairing is no longer in the correct position.

If the judge of fact reports that the front fairing on one or more karts was no longer in the correct position when the "black and white chequered flag" was waved and the kart(s) concerned crossed the finish line, a time penalty of <u>05 seconds</u> will be imposed on the driver(s) concerned. This time penalty is not susceptible to appeal.





#### **NO PRIVATE ON BOARD CAMERA**





#### **UNDER INVESTIGATION**


- If the driver don't respect the Sporting Regulation
- If the driver have caused a collision
- If the driver don't respect flag signalling
- -Art 2.24 —Incident General Prescriptions

## The Race Control show the panel UNDER INVESTIGATION

198




### • DURING PREFINAL & FINAL



198



SHOWS ONLY
ONCE
AND THE DRIVER
MUST TO THE
REPAIR
IMMEDIATELY!



198



#### OVERTAKING IS FORBIDDEN IN THIS AREA





## INFORMATION

•In the case of a "WET RACE", the choice of tyres will be left to the appreciation of the Drivers; The Race Director reserving the right to use the Black Flag if the deems that a Driver's kart is fitted with the wrong set of tyres and that the Driver is too slow and dangerous for other Drivers. The use of "SLICK" tyres is therefore mandatory in any other case.





Only for the Final, starting grid on track Kart, Driver and Mechanic





We wish you a very good weekend